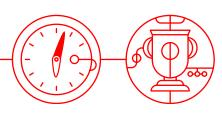
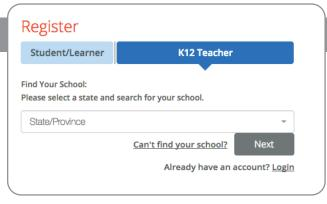
**⊳** Go to

## to begin





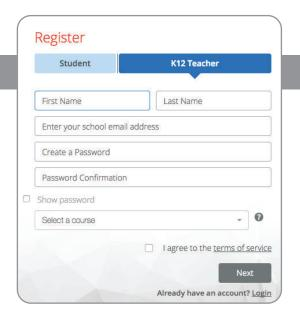


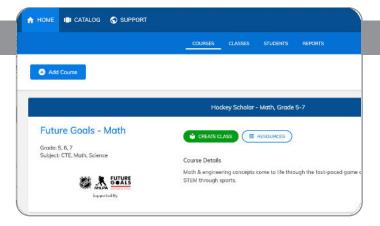
## 1. Locate Your School

- Find your state/province
- Enter your school name
   (if your school isn't listed, select

## 2. Create Your Profile

- o Enter your first & last name
- Enter your school email address
- Create & confirm your password
- O Select a course from the drop-down
  (You can add additional courses after logging in)
- o Agree to terms of service





## 3. Create Your Classes

- Click to create a class
   code for each class section
- Assign a course or multiple courses to the class code
- Register students in one of two ways:
  - Allow students to self-register with course code at
  - Mass upload student accounts under the "Students" tab

Reach out to your local Schools Manager